

Health Connector Update Open Enrollment 2021

MTF Meetings October 2020

Open Enrollment 2021

The Health Connecter's Open Enrollment for 2021 begins on November 1st:

- Open Enrollment is the time when any new members can apply for coverage and current members' coverage is renewed for the upcoming year and can shop for plans.
- The Health Connector remains committed to offering our members and new enrollees a stable and well supported enrollment experience.
- Many of the processes and timelines for Open Enrollment 2021 will be the same as previous years. However due to COVID-19, you can expect special messaging related to changes in income, reconciling tax credits and submitting outstanding proofs.



Open Enrollment 2021 Timeline

Open Enrollment activities are well underway, with the majority of members having already received notices about their projected 2021 eligibility.



August-October

Members review preliminary notices and update accounts



November

Members receive their final renewal notice and shopping begins



August-September

The system generates preliminary 2021 eligibility determinations and members are notified



October

The system uses latest 2021 application to calculate subsidies and renewal plans and members are notified



December

Premiums for January

1 coverage are due by

December 23



Renewal into a Health Connector Plan

The Health Connector follows guidelines to place members into their medical and dental plans each year.

- All Health Connector eligible and enrolled QHP (health plan) members who continue to be eligible on January 1 will be auto renewed into a plan.
- During Open Enrollment, members can shop for and select new plans for the next year if they do not want to be renewed into their current plan.

Health Connector Processing Center P. O. Box 4404 Taunton, MA 02780



Sample Member 999 Street Name Quincy, MA 02169 November 05, 2020 27909

It's time to renew your insurance coverage for 2021. If you want to stay enrolled in your current plan or a similar plan that we've chosen for you, just pay your monthly premium when you get your bill for January coverage.

You can choose to shop for a new plan during Open Enrollment. The Open Enrollment period starts November 1. You may be able to save money on your health coverage for next year if you shop and compare your options during Open Enrollment.

What you need to do:

- Review your information for 2021. Please look at your program eligibility, renewal plan information, and the amount of any monthly tax credit you will receive next year. If any of this information doesn't look right to you, please let us know as soon as possible
- Compare any plan changes for 2021 with our online Plan Compare tool at: www.MAhealthconnector.org/compare-plans
- Shop during Open Enrollment. You may be able to save on the cost of your health plan for next year by comparing your available options for 2021
- 4. Keep paying your monthly premium bill by the 23rd of every month

Important Dates:

- November 1, 2020. First date to start shopping and comparing plans at MAhealthconnector.org.
- December 23, 2020. Pay your premium by this date to enroll in the plan you want for January.





Member Communications: Renewals and Open Enrollment

Throughout the renewal process, the Health Connector ensures member awareness of changes and deadlines, as well as the availability of support.

It's time to get ready for Open Enrollment



Open Enrollment starts November 1, 2020

Open Enrollment is the time of year when you can renew your plan or shop for a new one. Before Open Enrollment starts, we'll check to see if you qualify for the same type of health coverage for 2021.

Take the steps below to get ready for Open Enrollment and help make sure you have the right coverage and costs for next year:

- Review your account information. If your income has changed since you last updated your account, it's important
 to change that information now. If your income is lower now, you may be able to enroll in a lower-cost plan
- Send us proof documents. If we've asked you to send proof of your information, please send in your documents
 now. If you update information in your account, you may be asked to send in proof at that time

We'll send you more information about renewing your health plan for 2021 as Open Enrollment gets closer.

Late August – Early September

We'll send you an eligibility letter with information about the programs we think you may qualify for in 2021, based on the most recent information that we have.

Update your information

You can make changes through your online account, through one of our community partner organizations, or by calling Customer Service at 1-877-MA ENROLL (1-877-623-6765) or TTY: 1-877-623-7773.




October – Early November

We'll send you a 2021 renewal packet. The packet will tell you if your current plan is available for 2021.

Review your renewal plan

Starting November 1, you can review 2021 plan details:



 Be sure your providers, such as doctors or hospitals, are in the plan's network

November 1 – January 23

Open Enrollment starts. This is the time when you can start to shop and compare plans for 2021.

Shop if you want to change plans

It's important to compare your options during Open Enrollment because monthly premiums, other costs, and provider networks may be changing for 2021. You can shop for and choose a plan online at MAhealthoonnector.org during Open Enrollment, starting November 1. This year, Open Enrollment will end on January 23.



Get help online

Learn more online at MAhealthconnector.org.



Get help by phone

Call Customer Service at 1.877-MA-ENROLL (1.877-623-6765), or TTY 1.877-623-7773. For health and safety reasons, our walk-in centers will stay closed until

they can safely open again.



Get help from a community partner

Our Navigator program partners with trusted community organizations. Depending on the organization, you can get in-person help by appointment, or by phone or video chat. Learn more at MAhealthoonnector.org/Navigators





Customer Service Supports for Open Enrollment

Health Connector walk in centers, with locations in Boston, Springfield, Worcester, and Brockton, will not be open this Open Enrollment due to COVID-19.

- For Open Enrollment 2021, Health Connector Customer Service hours will include a Saturday in December and again in January in advance of the 23rd payment deadline (December 19 and January 23).
- Similar to last year, we will also have extended hours to concentrate on days leading up to the 23rd payment deadline for Jan. 1 and Feb. 1 enrollments (December 23 and January 22 from 8 AM – 8PM).
- Certain Navigators Organizations will have some additional capacity to serve members, but with limited in-person opportunities.
- For the most up to date Customer Service Information (including hours) go to:
 https://www.mahealthconnector.org/about/contact



Enrollment, Billing and Payment


Enrollment into a health plan is not complete until premium payment has been received and processed.

- Anyone seeking coverage for January 1 must enroll in and pay for coverage by December 23rd.
- The Health Connector sends the bill for January 1 coverage during the first week of December. This bill is based on a member's final program eligibility determination.
- If an existing member switches plans and wants to see those changes reflected in their December bill, the member must shop for their new plan by November 23rd.
- If a member receives a bill for a premium they <u>were not</u> expecting, they still have until December 23rd to:
 - Review and update their 2021 application, or shop for a lower cost plan before January 1 coverage.





Payment Reminders



- If an existing member is changing insurance carriers, the member receives a quote that reflects that the member selected a new carrier, and they must submit payment to start coverage in this new plan.
- Members will keep the same Member ID even if they select a new carrier.
- If the member is staying in the same plan, member should be aware of any premium change and pay the new premium by December 23rd.
- Payment for coverage starting on January 1st is due on December 23^{rd.}
- Premium payments can be made:
 - Online through the payment center
 - By mail
 - By phone (new: pay by phone option)
- For more information on how to make a payment go to: https://www.mahealthconnector.org/how-to-pay





Health and Dental Plans for 2021

Health Connector Health Plans for 2021

Each year, the Health Connector conducts a comprehensive review of Health and Dental Plans proposed by health and dental carriers to be sold in the upcoming year on MAhealthconnector.org. This review and process is known as the Seal of Approval process.

- All of the Health Connector plans available on Mahealthconnector.org are Qualified Health Plans (QHPs) and Qualified Dental Plans and meet state and federal plan requirements.
- All approved health and dental plans must meet Actuarial Value (AV) and Metallic Tier requirements and must include a minimum set of certain benefits called Essential Health Benefits (EHB).
- The Health Connector works closely with the MA Division of Insurance to ensure carriers meet all certification criteria and the MA Division of Insurance is responsible for approving the rates (premiums) for each plan sold through the Health Connector.



Overview of 2021 SoA Results

The 2021 Qualified Health and Dental Plans includes a range of plan designs, carriers, and premiums, featuring:

- A broad choice of carriers and plans for unsubsidized non-group and small group enrollees, with:
 - 9 medical carriers with 59 non-group and 72 small group Qualified Health Plans (QHPs)
 - 2 dental carriers with 12 Qualified Dental Plans (QDPs)
- Two gold tier health plans from Fallon are closing in 2021. Members will be mapped to a similar gold plan from Fallon with the same network.
- Moderate premium changes, though with wide variation among carriers and overall increases higher than in recent years.
 - 7.7 percent average increase for health plans
 - 10.1 percent average decrease for dental plans
- A ConnectorCare program that continues to offer affordable choice
 - There are some changes to the ConnectorCare service areas, with a reduction in the AllWays Health Partners service area and expansion of the Health New England service area.
 - A change in the AllWays Health Partners network that will impact the providers available to members.



Qualified Health Plans: 2021 Standardized Plan Designs

Plan Feature/S Note: "Deductible then" means the me plan's deductible; then, the member pays in-network service	ember must first meet the only the copay as listed for	Platinum	High Gold	High Silver	Low Silver (HSA compatible, Small Group Only)	Bronze#1	Bronze #2 (HSA compatible)
Annual Deductible Combined		\$0	\$0	\$2,000	\$2,000	\$2,700	\$3,600
Annual Deductible - Combined		\$0	\$0	\$4,000	\$4,000	\$5,400	\$7,200
Appual Doductible Medical			N/A	N/A	N/A	N/A	N/A
Annual Deductible - Medical		N/A	N/A	N/A	N/A	N/A	N/A
Annual Daductible Dressvintian Drugs		N/A	N/A	N/A	N/A	N/A	N/A
Annual Deductible - Prescription Drugs		N/A	N/A	N/A	N/A	N/A	N/A
Appual Out of Booket Maximum		\$3,000	\$5,000	\$8,550	\$6,850	\$8,550	\$7,000
Annual Out-of-Pocket Maximum		\$6,000	\$10,000	\$17,100	\$13,700	\$17,100	\$14,000
Primary Care Provider (PCP) Office Visit Mental/Behavioral Health Outpatient S		\$20	\$25	\$25	Deductible then \$30	Deductible then \$40	Deductible then \$100
Specialist Office Visits		\$40	\$50	\$50	Deductible then \$60	Deductible then \$90	Deductible then \$150
Urgent Care		\$40	\$50	\$50	Deductible then \$60	Deductible then \$90	Deductible then \$150
Emergency Room		\$150	\$300	Deductible then \$300	Deductible then \$300	Deductible then \$750	Deductible then \$1,750
Emergency Transportation	Emergency Transportation		\$0	Deductible then \$0	Deductible then \$0	Deductible then \$0	Deductible then \$0
Inpatient Hospitalization		\$500	\$750	Deductible then \$1,000	Deductible then \$750	Deductible then \$1,200	Deductible then \$2,000
Skilled Nursing Facility		\$500	\$750	Deductible then \$1,000	Deductible then \$750	Deductible then \$1,200	Deductible then \$2,000
Durable Medical Equipment		20 percent	20 percent	Deductible then 20 percent	Deductible then 20 percent	Deductible then 20 percent	Deductible then 20 percent
Rehabilitative Occupational and Rehabi	ilitative Physical Therapy	\$40	\$50	\$50	Deductible then \$60	Deductible then \$90	Deductible then \$150
Laboratory Outpatient and Professional	Services	\$0	\$50	Deductible then \$50	Deductible then \$60	Deductible then \$75	Deductible then \$55
X-rays and Diagnostic Imaging		\$0	\$75	Deductible then \$75	Deductible then \$75	Deductible then \$100	Deductible then \$140
High-Cost Imaging		\$150	\$400	Deductible then \$400	Deductible then \$500	Deductible then \$1,000	Deductible then \$1,000
Outpatient Surgery: Ambulatory Surgery	/ Center	\$250	\$500	Deductible then \$500	Deductible then \$500	Deductible then \$500	Deductible then \$500
Outpatient Surgery: Physician/Surgical	Services	\$0	\$0	Deductible then \$0	Deductible then \$0	Deductible then \$0	Deductible then \$0
	Retail Tier 1	\$10	\$25	\$25	Deductible then \$30	\$30	Deductible then \$30
	Retail Tier 2	\$25	\$50	\$50	Deductible then \$60	Deductible then \$100	Deductible then \$150
Prescription Drug	Retail Tier 3	\$50	\$75	Deductible then \$75	Deductible then \$105	Deductible then \$150	Deductible then \$225
Prescription Drug	Mail Tier 1	\$20	\$50	\$50	Deductible then \$60	\$60	Deductible then \$60
	Mail Tier 2	\$50	\$100	\$100	Deductible then \$120	Deductible then \$200	Deductible then \$300
	Mail Tier 3	\$150	\$225	Deductible then \$225	Deductible then \$315	Deductible then \$450	Deductible then \$675
Federal Actuarial Value Calculator		89.25 percent	81.40 percent	71.97 percent	69.10 percent	64.98 percent	64.98 percent





ConnectorCare Program

ConnectorCare: Enrollee Contributions and Regional Carrier Changes

In PY 2021, HNE will expand its ConnectorCare geographic coverage, and AllWays will offer a narrower ConnectorCare network and contract its geographic coverage area.

- HNE will offer a larger geographic coverage area in PY 2021, newly entering Worcester County.
 - HNE currently offers unsubsidized and APTC-only coverage in Worcester County and meets ConnectorCare network adequacy standards.
 - HNE is in the lowest-cost spot among available carriers in the region.
- AllWays will continue to participate in the ConnectorCare program, but with a narrower network and smaller regional coverage area.
 - The ~550 AllWays ConnectorCare members in Worcester County will no longer have access to an AllWays ConnectorCare plan due to the carrier's withdrawal from the county.
 - Some current members in the AllWays service area will still experience provider disruption as the Select/ConnectorCare network is narrower than the existing AllWays network.
- Due to changes in Worcester County as well generally higher Tufts Direct rate increases, 2020 Tufts Direct ConnectorCare members in Worcester County will experience higher premium increases in 2021 compared to other ConnectorCare members.



AllWays Select/ConnectorCare Network: Member Impact

The AllWays Select/ConnectorCare network will cause some disruption for ConnectorCare members.

- Through the Seal of Approval process, staff determine whether carriers' proposed
 ConnectorCare networks meet ConnectorCare network standards.
 - Staff reviewed and determined the proposed networks satisfy required standards, but also looked in greater detail at renewing member impact, described below.
- In Bristol county, AllWays ConnectorCare member will have access to 60% of currently contracted PCPs, 50% of currently contracted ob/gyns, and 35% of currently contracted cardiologists.
 - While provider retention remains low in Bristol and Plymouth Counties compared to other regions, the network is sufficient for ConnectorCare participation in these areas.
- Member disruption will occur as a result of this network change as fewer providers are covered under the Select network.
 - Data from AllWays show approximately 17.8% of ConnectorCare members would experience at least one disrupted relationship with a provider if they enroll in an AllWays Select ConnectorCare plan in 2021*



AllWays Select/ConnectorCare Network: Member Impact (cont'd)

The Health Connector will encourage AllWays ConnectorCare members to review their provider coverage via targeted member communications and online tools.

- AllWays ConnectorCare members in Worcester County will be mapped to the lowest-cost carrier available, which will be HNE for most members, and BMCHP for members in the westernmost portion of county.
- Current AllWays members in all other regions will be able to remain with AllWays in PY 2021, but a subset will experience a disruption in provider relationship.
- Depending on where members live, they may be able to remain with their existing providers by switching to a ConnectorCare plan from a different carrier.
- Health Connector communications leading up to and during Open Enrollment will encourage all current AllWays ConnectorCare members to check whether their preferred providers are in the new AllWays Select/ConnectorCare network.
- The Health Connector will closely monitor the performance of the Select network through required network access reports and member grievance reporting.



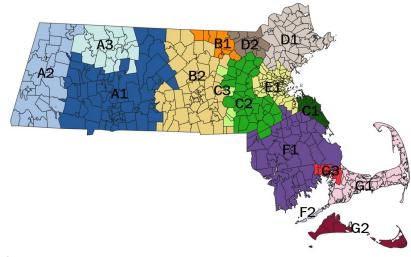
ConnectorCare: Carriers by Region

The 2021 ConnectorCare program will continue to feature statewide coverage and access to two or more carriers in many regions.

■ The chart below shows ConnectorCare carrier positions based on underlying 2021 premiums, relative to rank ordering in 2020, for each region in the map at right. AllWays Health Partners, BMCHP, Fallon, HNE, and Tufts Direct will continue to offer ConnectorCare coverage in PY 2021.

Region	Lowest Cost	2 nd Lowest Cost	3 rd Lowest Cost	4 th Lowest Cost
	BMCHP			
	TD	HNE		
	HNE			
	BMCHP	FCHP	TD	
	HNE*	BMCHP		
	BMCHP	TD	AHP	
	BMCHP	TD		
	BMCHP	TD	FCHP	HNE*
	BMCHP	TD	AHP	
	BMCHP	TD	AHP	
	BMCHP	TD		
	BMCHP	TD	AHP	
	AHP			
	TD	BMCHP		
G2	AHP			

^{*}HNE is new to Regions B and C in 2021



Carriers in *green* have moved to a lower cost position relative to 2020. Carriers in *red* have moved to a higher cost position.





HEALTH CONNECTOR 2021 ConnectorCare Enrollee Contributions

	Dogion Ad	Enrolle	Enrollee Premium Contribution By Plan Type					
	Region A1	1	2A	2B	ЗА	3B		
1	BMC	\$0	\$0	\$46	\$89	\$133		
2	Tufts Direct	\$0	\$0	\$51	\$101	\$146		
3	HNE	\$77	\$78	\$126	\$171	\$217		

	Portion AO	Enrolle	rollee Premium Contribution By Plan Type					
	Region A2	1	2A	2B	ЗА	3B		
1	Tufts Direct	\$0	\$0	\$46	\$89	\$133		
2	HNE	\$15	\$52	\$110	\$156	\$201		

	Dogion A2	Enrolle	Enrollee Premium Contribution By Plan Type					
	Region A3	1	2A	2B	ЗА	3B		
1	HNE	\$0	\$0	\$46	\$89	\$133		

	Dogion D4	Enrollee Premium Contribution By Plan Type						
	Region B1	1	2A	2B	ЗА	3B		
1	BMC	\$0	\$0	\$46	\$89	\$133		
2	Fallon	\$0	\$0	\$46	\$89	\$133		
3	Tufts Direct	\$0	\$0	\$51	\$100	\$144		
4	AllWays Health Partners	\$138	\$132	\$181	\$225	\$272		

	Dogion PO	Enrollee Premium Contribution By Plan Type						
	Region B2	1	2A	2B	ЗА	3B		
1	HNE	\$0	\$0	\$46	\$89	\$133		
2	BMC	\$0	\$0	\$62	\$126	\$173		
3	Fallon	\$0	\$0	\$62	\$126	\$174		
4	Tufts Direct	\$26	\$57	\$105	\$148	\$194		

	Dogian C1	Enrolle	e Premiun	emium Contribution By Plan Type				
	Region C1	1	2A	2B	ЗА	3B		
1	BMC	\$0	\$0	\$46	\$89	\$133		
2	Tufts Direct	\$0	\$0	\$51	\$100	\$144		
3	AllWays Health Partners	\$191	\$187	\$237	\$280	\$325		

	Region C2	Enrolle	Enrollee Premium Contribution By Plan Type					
	Region C2	1	2A	2B	ЗА	3B		
1	BMC	\$0	\$0	\$46	\$89	\$133		
2	Tufts Direct	\$0	\$0	\$51	\$100	\$144		
3	Fallon	\$0	\$0	\$52	\$102	\$147		
4	AllWays Health Partners	\$191	\$187	\$237	\$280	\$325		

	Degler 02	Enrolle	Enrollee Premium Contribution By Plan Type					
	Region C3	1	2A	2B	ЗА	3B		
1	BMC	\$0	\$0	\$46	\$89	\$133		
2	Tufts Direct	\$0	\$0	\$51	\$100	\$144		
3	Fallon	\$0	\$0	\$52	\$102	\$147		
4	HNE	\$0	\$0	\$52	\$103	\$148		

	Dogion Ed	Enrolle	e Premiun	um Contribution By Plan Type				
	Region E1	1	2A	2B	ЗА	3B		
1	BMC	\$0	\$0	\$46	\$89	\$133		
2	Tufts Direct	\$0	\$0	\$51	\$100	\$145		
3	AllWays Health Partners	\$220	\$221	\$272	\$315	\$359		

	Region F1	Enrolle	Enrollee Premium Contribution By Plan Type					
	J	1	2A	2B	ЗА	3B		
1	BMC	\$0	\$0	\$46	\$89	\$133		
2	Tufts Direct	\$0	\$0	\$51	\$100	\$145		
3	AllWays Health Partners	\$208	\$206	\$257	\$302	\$350		

	Region	Enrol	Enrollee Premium Contribution By Plan Type					
	F2	1	2A	2B	ЗА	3B		
1	AllWays Health Partners	\$0	\$0	\$46	\$89	\$133		

	Region	Enrol	rollee Premium Contribution By Plan Type				
	G1	1	2A	2B	ЗА	ЗВ	
1	Tufts Direct	\$0	\$0	\$46	\$89	\$133	
2	BMC	\$0	\$0	\$55	\$109	\$155	

	Dogion D1	Enrolle	rollee Premium Contribution By Plan Type					
	Region D1	1	2A	2B	ЗА	3B		
1	BMC	\$0	\$0	\$46	\$89	\$133		
2	Tufts Direct	\$0	\$0	\$50	\$99	\$144		
3	AllWays Health Partners	\$162	\$163	\$213	\$257	\$303		

	Bodien BO	Enrollee Premium Contribution By Plan Type					
	Region D2	1	2A	2B	ЗА	3B	
1	BMC	\$0	\$0	\$46	\$89	\$133	
2	Tufts Direct	\$0	\$0	\$50	\$99	\$144	
3	AllWays Health Partners	\$162	\$163	\$213	\$257	\$303	
4	Fallon	\$210	\$210	\$262	\$305	\$352	

	Posion CO	Enrollee Premium Contribution By Plan Type					
	Region G2	1	2A	2B	3A 3B \$89 \$133	3B	
1	AllWays Health Partners	\$0	\$0	\$46	\$89	\$133	

	Posion C2	Enrolle	e Premium Contribution By Plan Type				
	Region G3	1	2A	2B	ЗА	3B	
1	Tufts Direct	\$0	\$0	\$46	\$89	\$133	
2	BMC	\$0	\$0	\$55	\$109	\$155	
3	AllWays Health Partners	\$243	\$256	\$314	\$359	\$404	



ConnectorCare: 2021 Plan Designs

	CONNECTORCARE BENEFITS & COPAYS						
Plan Type		Plan Type 1	Plan Types 2A & 2B	Plan Types 3A & 3B			
Medical Maxim (Individual/ Fa	num Out-of-Pocket mily)	\$ 0	\$750/\$1,500	\$1,500/\$3,000			
Prescription D (Individual/ Fa	rug Maximum Out-of-Pocket mily)	\$250/\$500	\$500/\$1,000	\$750/\$1,500			
Preventive Car	re/Screening/Immunization	\$0	\$0	\$0			
	visit to treat injury or illness y, Preventive and X-rays)	\$0	\$10	\$15			
Specialist Office	ce Visit	\$0	\$18	\$22			
	oral Health and Substance Abuse atient Services	\$0	\$10	\$15			
Rehabilitative	Speech Therapy	\$0	\$10	\$20			
	Occupational and Physical Therapy	\$0	\$10	\$20			
Emergency Ro	om Services	\$0	\$50	\$100			
Outpatient Sur	gery	\$0	\$50	\$125			
(including Men	ospital Services Ital/Behavioral Health and Use Disorder Services)	\$0	\$50	\$250			
High Cost Imag	ging (CT/PET Scans, MRIs, etc.)	\$0	\$30	\$60			
Laboratory Ou	tpatient and Professional Services	\$0	\$0	\$0			
X-Rays and Dia	agnostic Imaging	\$0	\$0	\$0			
Skilled Nursin	g Facility	\$0	\$0	\$0			
Retail Prescription Drugs:	Generics Preferred Brand Drugs Non-Preferred Brand Drugs	\$1 \$3.65 \$3.65	\$10 \$20 \$40	\$12.50 \$25 \$50			
-	Specialty High Cost Drugs	\$3.65	\$40	\$50			






Key Take-Aways for 2021

Key Takeaways for 2021

Members may experience higher than usual premium increases or network disruptions, but some will have additional plan choices.

- Two gold tier health plans from Fallon are closing in 2021. Members will be mapped to a similar gold plan from Fallon with the same network.
- No dental plans are closing in 2021.
- Health premiums are increasing, although there is significant variation in the changes by carrier.
- Dental premiums are decreasing.
- The ConnectorCare service areas are changing.
 - AllWays Health Partners is leaving Worcester county and Health New England is joining Worcester county as the lowest cost ConnectorCare plan.
- Tufts Direct ConnectorCare members in Worcester County will experience higher premium increases in 2021 compared to other ConnectorCare members.
- A change in the AllWays Health Partners network that will impact the providers available to members.





Questions